1

0

-1

-2

-3 -4 2

2009-2010

0

-3

-3

2010-2011

New Clubs

n

2013-2014

Year	New Clubs	Dropped Clubs	Gain/ Loss Clubs	New Members	Charter Members	Reinstate Members	Transfer Members	Total Member Added	Total Members Dropped	Gain/ Loss Members
2009-2010	2	-1	1	94	55	1	30	180	-128	52
2010-2011	0	-3	-3	153	1	13	8	175	-210	-35
2011-2012	4	-4	0	305	238	9	16	568	-228	340
2012-2013	0	-1	-1	162	1	4	6	173	-180	-7
2013-2014	1	-1	0	95	21	2	10	128	-317	-189
Average	1	-2	-1	162	63	6	14	245	-213	32
					Club	S				
4 3 2										

-4

2011-2012

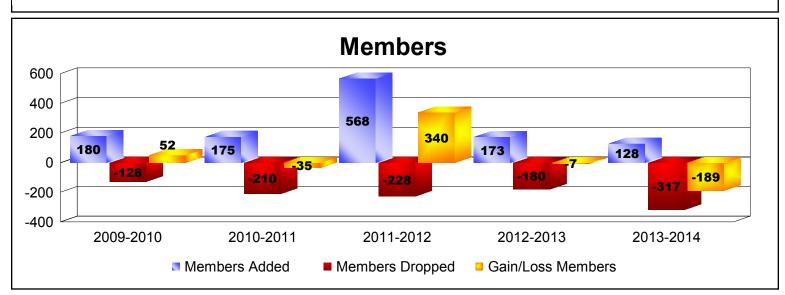
0

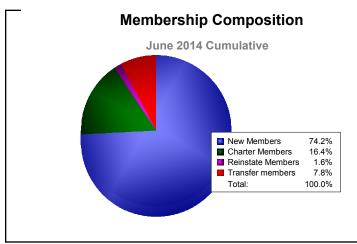
Dropped Clubs Gain/Loss Clubs

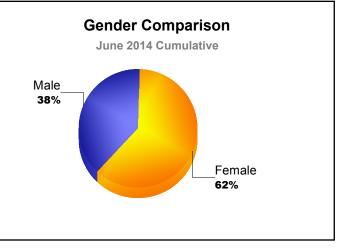
0

-1

2012-2013







MBR0065